features

- Unique 'Plug & Play' installation concept
- Re-settable operating element option
- Analogue addressable communications
- Semi-Flush or surface mounting
- Fully compliant with EN54, Part 11
- Backward compatibility
- Enhanced aesthetics
- Integral LED
- Integral loop isolation option

The MI-MCP Series Manual Call Points are designed to provide a manual alarm interface to Morley IAS's fire alarm control panel.

Installation efficiency, flexibility and compliance with the latest standards are at the heart of the call point range.

The unique 'plug and play' concept is designed specifically to reduce installation time by using a terminal block which can be wired during the initial installation cabling with a link (P102) to provide continuity for testing. During the commissioning phase, the links are removed and the terminal block is simply inserted into the connector at the back of the unit. No re-termination is required.

Both break glass, supplied, and re-settable operating elements (PS230) can be used in the standard unit. Operation of the resettable element, as well as being indicated by the units LED, is also indicated by a yellow strip on the element which becomes visible when activated. With the addition of a hinged transparent cover (PS200) the element may be protected against accidental operation and may be further protected by using a cover seal (PS056) which requires breaking in order to operate the unit.

The call point uses one of 99 possible addresses which is simply 'dialled in' using the two rotary decade switches on the rear of the unit.

A specialist test key may be inserted into the bottom of the unit to lower the glass and release the micro-switch and thus a full functional test is achieved.



Charles Avenue Burgess Hill West Sussex RH15 9UF UK T: +44 (0) 1444 23 55 56 F: +44 (0) 1444 25 44 10 E: sales@morleyias.co.uk www.morley-ias.co.uk

MI-MCP Series Manual Call Points Data Sheet



mechanical

Dimensions:

Semi-flush mounting: 89 x 93 x 27.5 (WxHxD)

Surface mounting: 89 x 93 x 59.5 (WxHxD)

Weight:

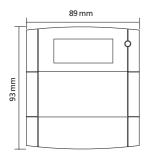
Semi Flush: 110g

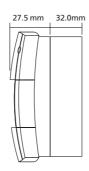
Surface: 160g

IP Rating: IP24D

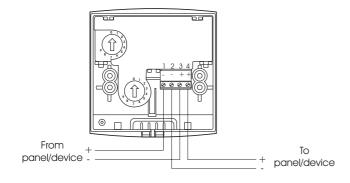
Operating Temperature: -30°C to +70°C

Relative Humidity: 0% - 95% non-condensing





Wiring Diagram



electrical

Operating Voltage: 15V to 30Vdc max

Current Consumption:

Quiescent (without isolator) 260µA

Quiescent (with isolator) 360µA

Alarm Current: 6mA (both)

part numbers

MI-MCP-GLASS Intelligent call point without

isolator. Supplied with glass and

surface backbox.

MI-MCP-GLASS-I Intelligent call point with isolator.

Supplied with glass and surface

backbox

MI-MCP-FLEX Intelligent call point without

isolator. Supplied with flexible element and surface backbox.

MI-MCP-FLEX-I Intelligent call point with built in

isolator. Supplied with flexible element and surface backbox.

ETT-P Semi-flush mounting call point

terminal tray.

SR1T Surface mounting call point back

box.

accessories

PS200 Transparent hinged cover.

PS056 Call point cover seal (anti-tamper).

Pack of 5.

KG1X10 Pack of 10 EN54 Pt.11 glasses.

PS230 Pack of 10 resettable elements.

P102 Pack of 10 continuity links.

local distributer

472(0405)



166b/47 166b/48

